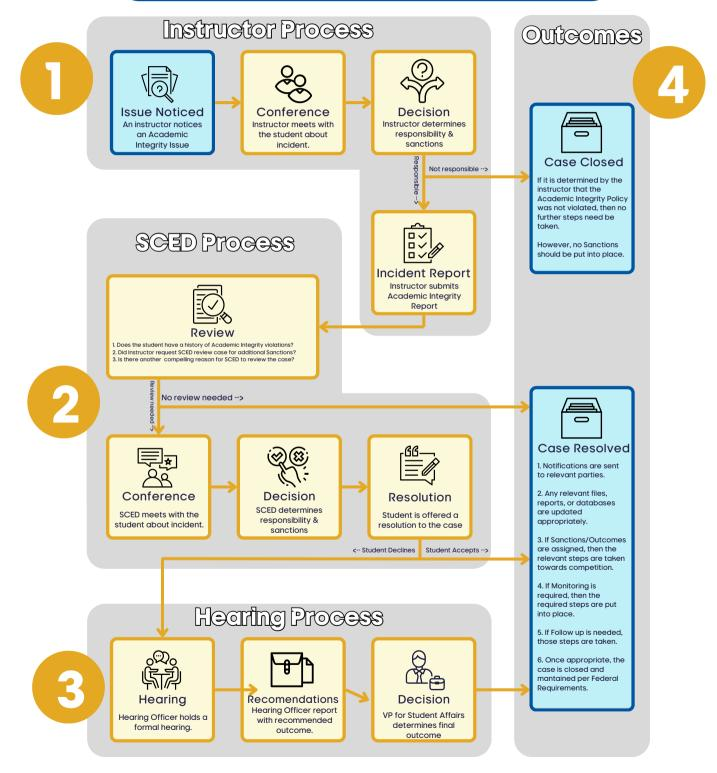


Academic Integrity Policy A helpful flowchart to the policy





Student Conduct and Ethical Development received 409 Reports regarding violations of the Academic Integrity Policy for the 2023-2024 academic year. Figure 1 captures the total number of reports designated as cheating and plagiarized. Figure 2 captures the total number of reports submitted by each Academic College for the past two years.

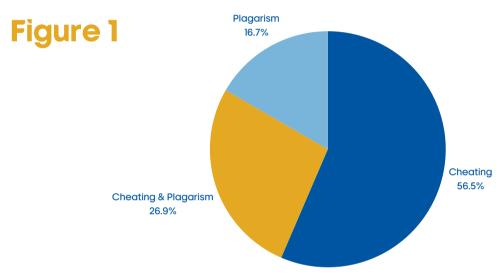
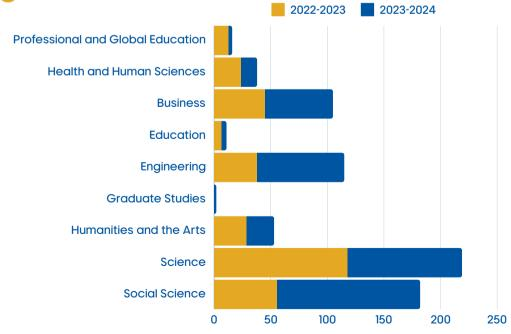


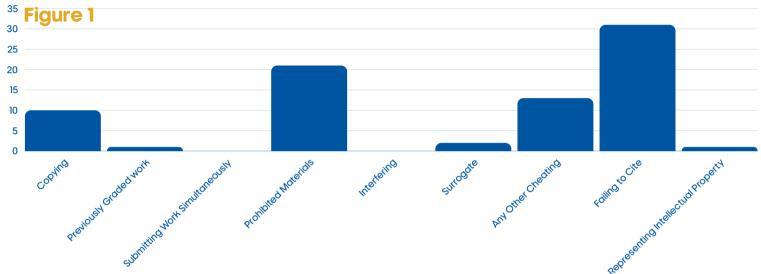
Figure 2



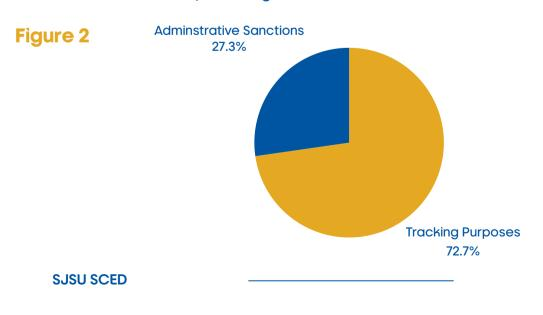


Lucas College and Graduate School of Business

During the 2023-2024 academic year, 61 reports were filed regarding violations of the Academic Integrity Policy. A total of 28 reports were classified as cheating, 15 reports were classified as plagiarism, and 18 reports were classified as both cheating and plagiarism. Figure 1 captures the total number of reports organized by the violation subsections.



Faculty imposes academic sanctions and determines which cases are reviewed for violations of the Student Conduct Code (i.e., 3.1.7 Recommendation of Additional Administrative Sanctions). Student Conduct and Ethical Development will initiate the student conduct process beyond the faculty designation in limited circumstances (i.e., when a student has prior violations of the Academic Integrity Policy). Figure 2 captures the number and type of reports referred for additional administrative sanctions. Figure 3 displays the academic sanctions imposed while Figure 4 displays the type of administrative sanctions imposed. Note: two or more academic and administrative sanctions may be assigned in one case.



Academic Integrity Lucas College and Graduate School of Business Continued



Figure 3 - Academic Sanctions

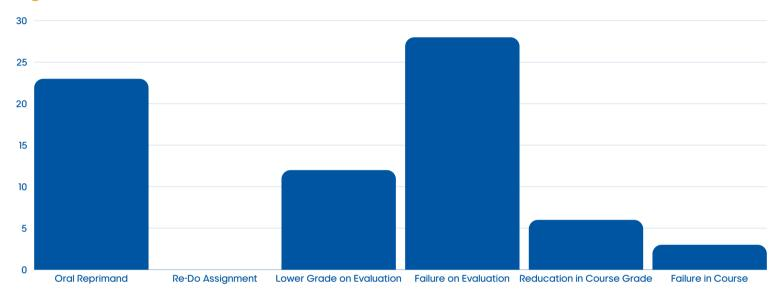
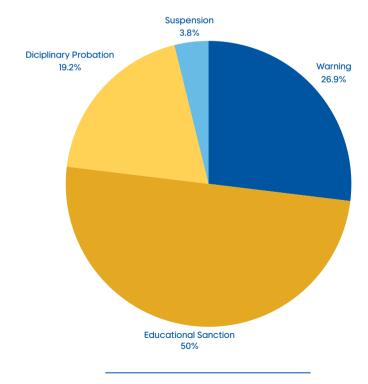


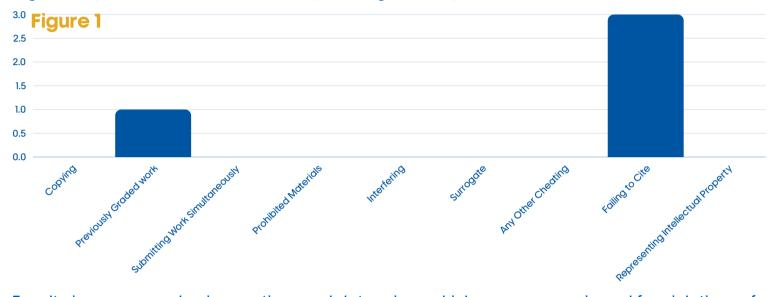
Figure 4 - Adminstrative Sanctions





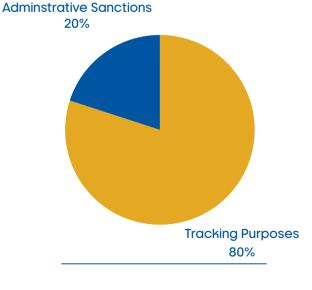
Connie L. Lurie College of Education

During the 2023-2024 academic year, 4 reports were filed regarding violations of the Academic Integrity Policy. A total of 1 report was classified as cheating, 3 reports were classified as plagiarism, and 0 reports were classified as both cheating and plagiarism. Figure 1 captures the total number of reports organized by the violation subsections.



Faculty imposes academic sanctions and determines which cases are reviewed for violations of the Student Conduct Code (i.e., 3.1.7 Recommendation of Additional Administrative Sanctions). Student Conduct and Ethical Development will initiate the student conduct process beyond the faculty designation in limited circumstances (i.e., when a student has prior violations of the Academic Integrity Policy). Figure 2 captures the number and type of reports referred for additional administrative sanctions. Figure 3 displays the academic sanctions imposed while Figure 4 displays the type of administrative sanctions imposed. Note: two or more academic and administrative sanctions may be assigned in one case.







Connie L. Lurie College of Education

Continued



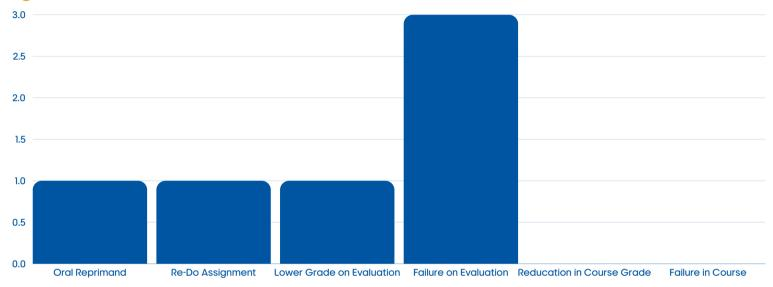
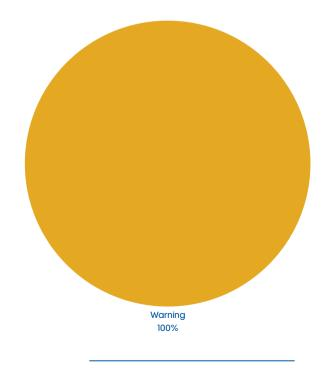


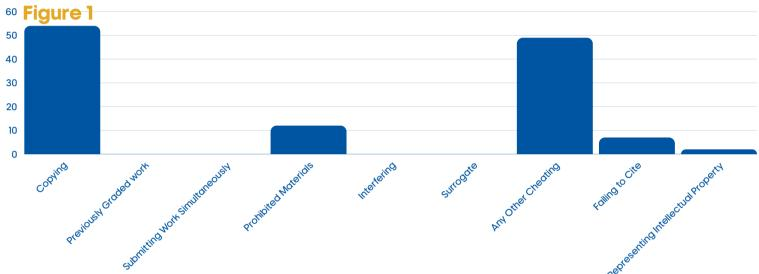
Figure 4 - Adminstrative Sanctions



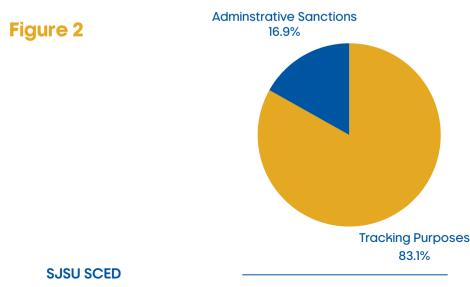


Charles W. Davidson College of Engineering

During the 2023-2024 academic year, 77 reports were filed regarding violations of the Academic Integrity Policy. A total of 68 reports were classified as cheating, 6 reports were classified as plagiarism, and 3 reports were classified as both cheating and plagiarism. Figure 1 captures the total number of reports organized by the violation subsections.



Faculty imposes academic sanctions and determines which cases are reviewed for violations of the Student Conduct Code (i.e., 3.1.7 Recommendation of Additional Administrative Sanctions). Student Conduct and Ethical Development will initiate the student conduct process beyond the faculty designation in limited circumstances (i.e., when a student has prior violations of the Academic Integrity Policy). Figure 2 captures the number and type of reports referred for additional administrative sanctions. Figure 3 displays the academic sanctions imposed while Figure 4 displays the type of administrative sanctions imposed. Note: two or more academic and administrative sanctions may be assigned in one case.



Charles W. Davidson College of Engineering Continued

Figure 3 - Academic Sanctions

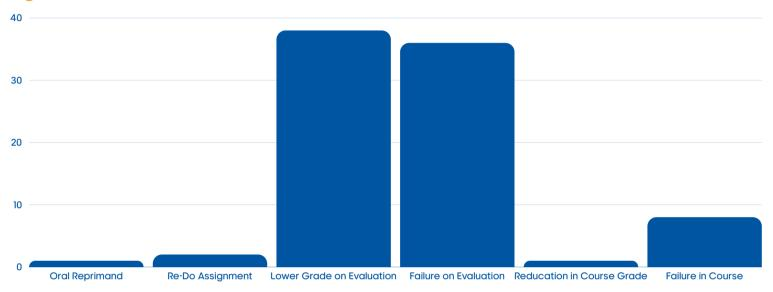
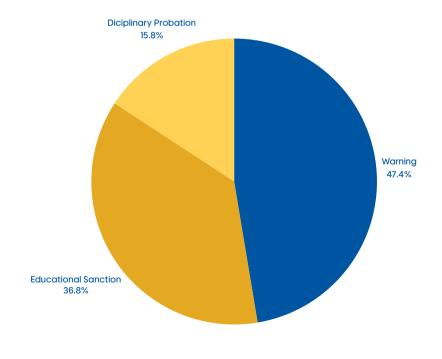
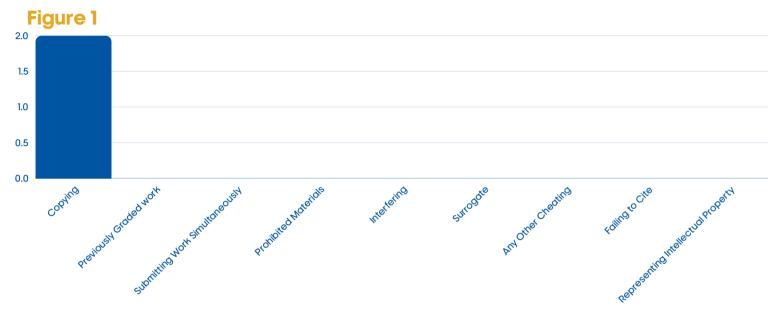


Figure 4 - Adminstrative Sanctions



College of Graduate Studies

During the 2023-2024 academic year, 2 reports were filed regarding violations of the Academic Integrity Policy. A total of 2 reports were classified as cheating, 0 reports were classified as plagiarism, and 0 reports were classified as both cheating and plagiarism. Figure 1 captures the total number of reports organized by the violation subsections.



Faculty imposes academic sanctions and determines which cases are reviewed for violations of the Student Conduct Code (i.e., 3.1.7 Recommendation of Additional Administrative Sanctions). Student Conduct and Ethical Development will initiate the student conduct process beyond the faculty designation in limited circumstances (i.e., when a student has prior violations of the Academic Integrity Policy). Figure 2 captures the number and type of reports referred for additional administrative sanctions. Figure 3 displays the academic sanctions imposed while Figure 4 displays the type of administrative sanctions imposed. Note: two or more academic and administrative sanctions may be assigned in one case.

Figure 2





Academic Integrity College of Graduate Studies Continued



Figure 3 - Academic Sanctions



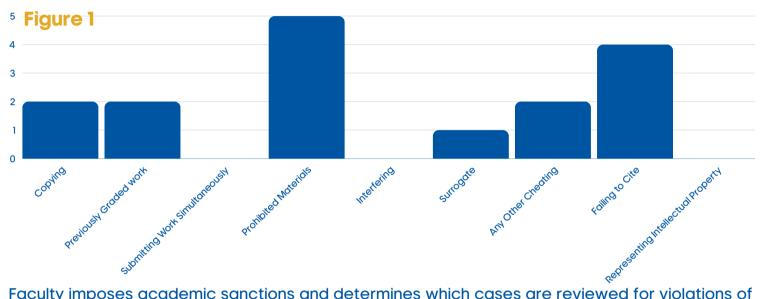
Figure 4 - Adminstrative Sanctions

None submitted to Student Conduct & Ethical Development for Administrative Sanctions.

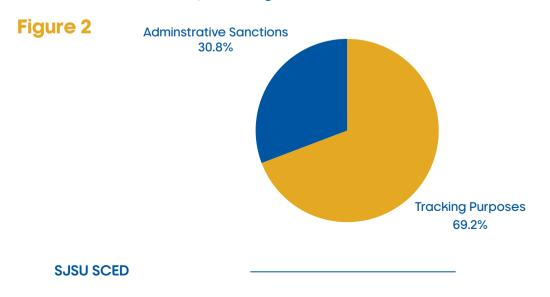


College of Health and Human Sciences

During the 2023-2024 academic year, 14 reports were filed regarding violations of the Academic Integrity Policy. A total of 9 reports were classified as cheating, 4 reports were classified as plagiarism, and 1 report was classified as both cheating and plagiarism. Figure 1 captures the total number of reports organized by the violation subsections.



Faculty imposes academic sanctions and determines which cases are reviewed for violations of the Student Conduct Code (i.e., 3.1.7 Recommendation of Additional Administrative Sanctions). Student Conduct and Ethical Development will initiate the student conduct process beyond the faculty designation in limited circumstances (i.e., when a student has prior violations of the Academic Integrity Policy). Figure 2 captures the number and type of reports referred for additional administrative sanctions. Figure 3 displays the academic sanctions imposed while Figure 4 displays the type of administrative sanctions imposed. Note: two or more academic and administrative sanctions may be assigned in one case.



Academic Integrity College of Health and Human Sciences Continued



Figure 3 - Academic Sanctions

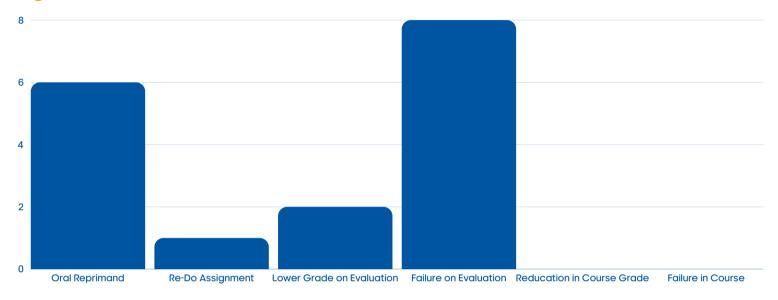
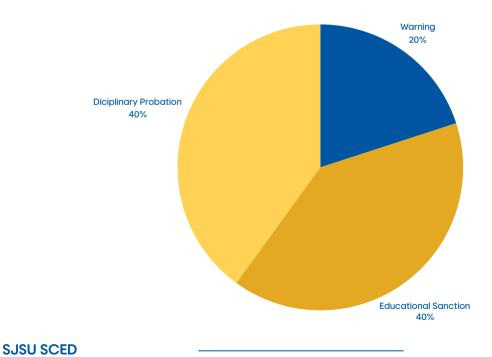
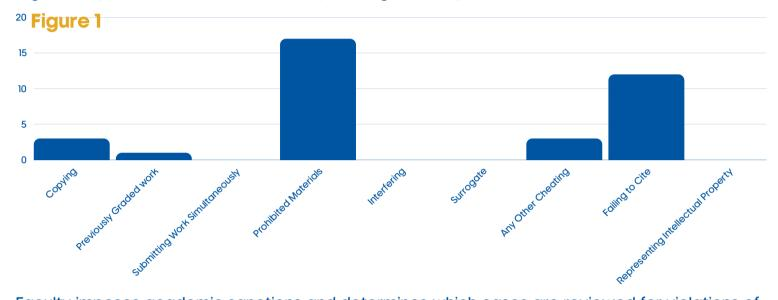


Figure 4 - Adminstrative Sanctions



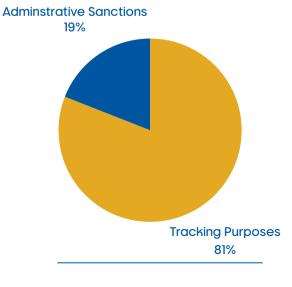
College of Humanities and the Arts

During the 2023-2024 academic year, 24 reports were filed regarding violations of the Academic Integrity Policy. A total of 12 reports were classified as cheating, 4 reports were classified as plagiarism, and 8 reports were classified as both cheating and plagiarism. Figure 1 captures the total number of reports organized by the violation subsections.



Faculty imposes academic sanctions and determines which cases are reviewed for violations of the Student Conduct Code (i.e., 3.1.7 Recommendation of Additional Administrative Sanctions). Student Conduct and Ethical Development will initiate the student conduct process beyond the faculty designation in limited circumstances (i.e., when a student has prior violations of the Academic Integrity Policy). Figure 2 captures the number and type of reports referred for additional administrative sanctions. Figure 3 displays the academic sanctions imposed while Figure 4 displays the type of administrative sanctions imposed. Note: two or more academic and administrative sanctions may be assigned in one case.







Academic Integrity College of Humanities and the Arts

Figure 3 - Academic Sanctions

Continued

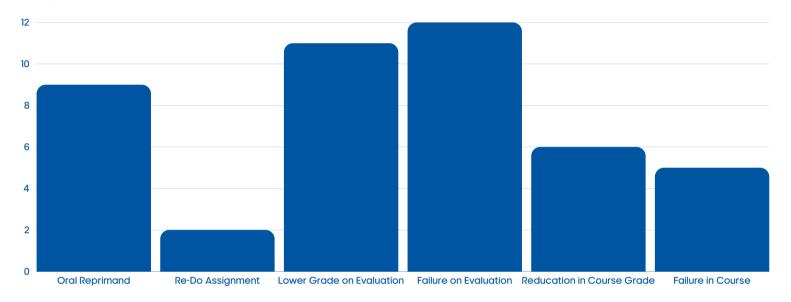
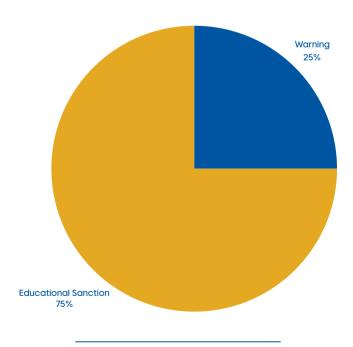
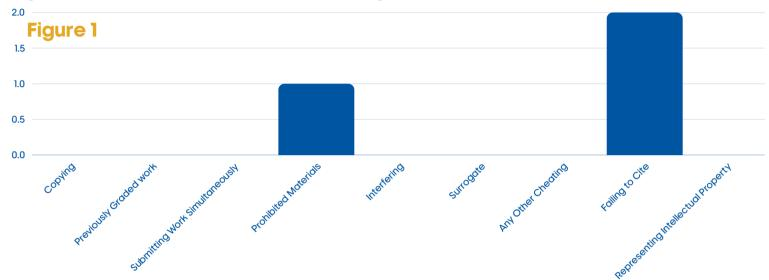


Figure 4 - Adminstrative Sanctions



College of Professional and Global Education

During the 2023-2024 academic year, 3 reports were filed regarding violations of the Academic Integrity Policy. A total of 1 report was classified as cheating, 2 reports were classified as plagiarism, and 0 reports were classified as both cheating and plagiarism. Figure 1 captures the total number of reports organized by the violation subsections.



Faculty imposes academic sanctions and determines which cases are reviewed for violations of the Student Conduct Code (i.e., 3.1.7 Recommendation of Additional Administrative Sanctions). Student Conduct and Ethical Development will initiate the student conduct process beyond the faculty designation in limited circumstances (i.e., when a student has prior violations of the Academic Integrity Policy). Figure 2 captures the number and type of reports referred for additional administrative sanctions. Figure 3 displays the academic sanctions imposed while Figure 4 displays the type of administrative sanctions imposed. Note: two or more academic and administrative sanctions may be assigned in one case.

Figure 2



Academic Integrity College of Professional and Global Education Continued



Figure 3 - Academic Sanctions

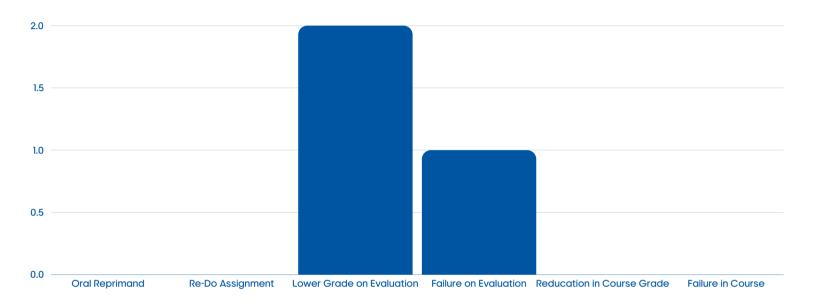


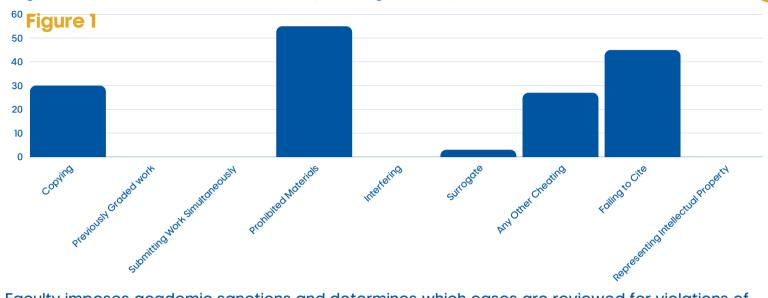
Figure 4 - Adminstrative Sanctions

None submitted to Student Conduct & Ethical Development for Administrative Sanctions.



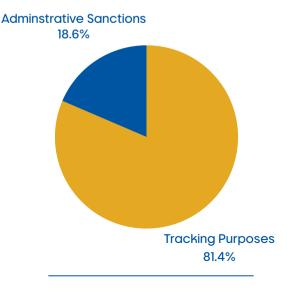
College of Science

During the 2023-2024 academic year, 101 reports were filed regarding violations of the Academic Integrity Policy. A total of 55 reports were classified as cheating, 19 reports were classified as plagiarism, and 27 reports were classified as both cheating and plagiarism. Figure 1 captures the total number of reports organized by the violation subsections.



Faculty imposes academic sanctions and determines which cases are reviewed for violations of the Student Conduct Code (i.e., 3.1.7 Recommendation of Additional Administrative Sanctions). Student Conduct and Ethical Development will initiate the student conduct process beyond the faculty designation in limited circumstances (i.e., when a student has prior violations of the Academic Integrity Policy). Figure 2 captures the number and type of reports referred for additional administrative sanctions. Figure 3 displays the academic sanctions imposed while Figure 4 displays the type of administrative sanctions imposed. Note: two or more academic and administrative sanctions may be assigned in one case.







College of Science

Continued

Figure 3 - Academic Sanctions

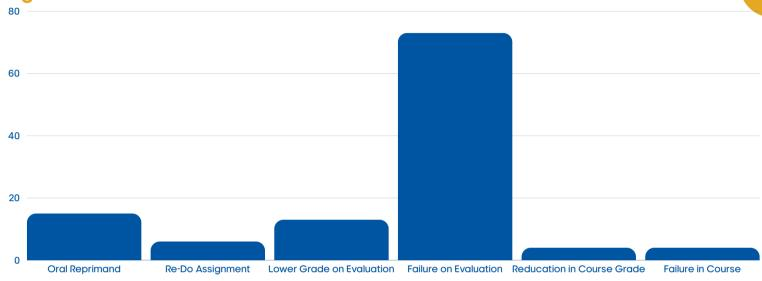
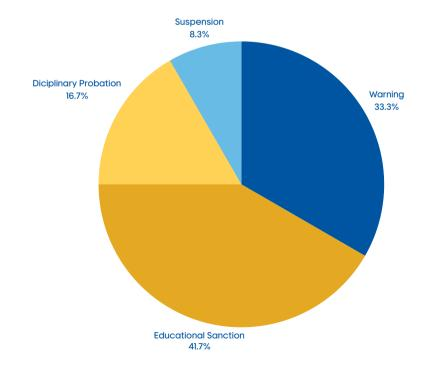


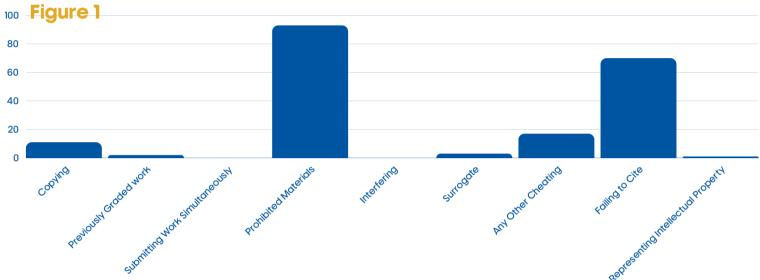
Figure 4 - Adminstrative Sanctions





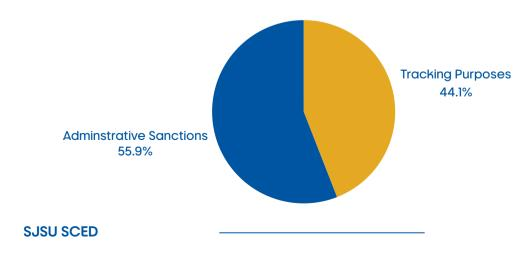
College of Social Science

During the 2023-2024 academic year, 126 reports were filed regarding violations of the Academic Integrity Policy. A total of 55 reports were classified as cheating, 17 reports were classified as plagiarism, and 54 reports were classified as both cheating and plagiarism. Figure 1 captures the total number of reports organized by the violation subsections.



Faculty imposes academic sanctions and determines which cases are reviewed for violations of the Student Conduct Code (i.e., 3.1.7 Recommendation of Additional Administrative Sanctions). Student Conduct and Ethical Development will initiate the student conduct process beyond the faculty designation in limited circumstances (i.e., when a student has prior violations of the Academic Integrity Policy). Figure 2 captures the number and type of reports referred for additional administrative sanctions. Figure 3 displays the academic sanctions imposed while Figure 4 displays the type of administrative sanctions imposed. Note: two or more academic and administrative sanctions may be assigned in one case.

Figure 2



College of Social Science

Continued

Figure 3 - Academic Sanctions

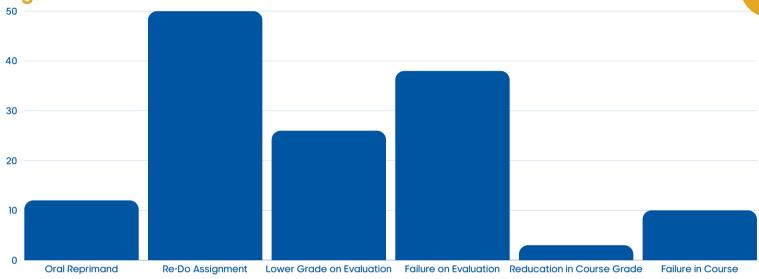
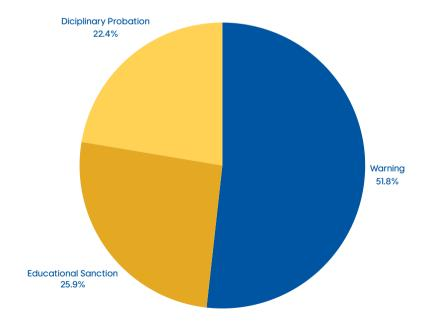


Figure 4 - Adminstrative Sanctions







Additional Academic Integrity Statistics



Annoymous Reports 5

Testing Center Reports

- 4 from AEC
- 2 from Testing Center





Recidivism By College

- Business 8
- Engineering 3
- Humanities & Arts 1
- Science 6
- Social Science 6

580%

Approximate Increase in Artifical Intellgience Reports from 2022-2023 to 2023-2024 Academic Years



